Rook® 350 3.5" Round Wall Mount Universal, Direct or Indirect **Dim-To-Warm**



PROJECT:





See page 4 for other mounting options

Note: Indirect Mounting Kit provided with all fixtures to mount fixture for uplighting.



year limited warranty



Features

The contemporary Rook 350 Direct or Indirect Wall Mount is universal allowing the fixture to be mounted as a Direct or Indirect luminaire just by flipping its orientation. Rook 350 has the same optical performance as our Hornet 3.5" Downlights. With only a 3.5" aperture the Rook 350 can be used to add visual interest to walls or columns. The Rook 350 cylinder family is available as a pendant, surface or wall mount allowing it to fit in any retail, hospitality or commercial environment. Our Dim-To-Warm option allows designers to simulate the familiar glow and dimming of incandescent lamps. By shifting to a lower Kelvin temperature, as you dim the lights, Dim-To-Warm can tap into the powerful mediums of light and color to enhance the experience and well-being.

Product Overview

Туре:	Round Wall Mount Universal, Direct or Indirect (Field changeable to indirect orientation)
Wattage:	13W
Lumen Output:	672 lm (RK350WR); 822 lm (RK350WRL)
Color Temp:	3000K to 1800K
CRI:	95 typ.
Dimming:	TRIAC & ELV (120V/277V) - 5% Dim 0-10V (120V/277V) - 1% Dim

TYPE:

Performance Chart

Watts	Delivered Lumens	LPW	Color Temp									
	RK350WR											
13	672	51.7	3000K-95									
	RK350WRL											
13	822	63.2	3000K-83									

Electrical Data

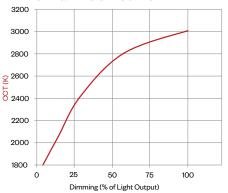
	13W	
	System Watts	Amps
120V	13	O.11
277V	13	System Watts Amps 13 0.11

Max. Fixture Weights

Model	Weight (lbs)
RK350WR(L)-U	5.4
RK350WR(L)-U-REMOTE	4.0

Remote driver & driver box are not included Electronic constant current LED driver in weight

Dim-To-Warm CCT Curve



LIT-2264 • 09/12/22 • Page 1 of 8

Ameriux reserves the right to change details that do not affect overall function and performance. Ameriux[®], LLC • 178 Bauer Drive, Oakland, NJ 07436 • P: 973-882-5010 F: 973-882-2605 • ameriux.com

3.5" Round Wall Mount, Direct or Indirect, Dim-To-Warm



PROJECT: /PF· **Ordering Information** 120-277 13 309 1 2 3 4 5 6 7 8 9 **Open Unit Lensed Unit** Model <u>Model</u> 1 1 RK350WR-U-DTW RK350WRL-U-DTW (Lensed) RK350WRL-U-DTW-REMOTE (Lensed, remote driver) RK350WR-U-DTW-REMOTE (remote driver) 2 <u>Wattage</u> 2 <u>Wattage</u> 13 13 3 Housing Finish Housing Finish 3 MW - matte white MW - matte white MB - matte black MB - matte black SLV - matte silver SLV - matte silver Mounting* (matches housing finish) Mounting* (matches housing finish) 4 4 **WM** - wall mount (no wall plate) WM - wall mount (no wall plate) CWM - wall mount with wall plate CWM - wall mount with wall plate CDWM - wall mount conduit cover CDWM - wall mount conduit cover <u>Voltage</u> <u>Voltage</u> 5 5 120-277 120-277 6 <u>Trim Finish</u> Trim Finish 6 MW - matte white MW - matte white MB - matte black MB - matte black SLV - matte silver SLV - matte silver Beam Spread Beam Spread 7 7 VNF - narrow flood, 18° 30SOL - 30° solite lens MFL - medium flood, 24° 40SOL - 40° solite lens FL - flood, 28° 65SOL - 65° solite lens WF - wide flood, 45° 8 Color Temp 8 Color Temp 95 CRI <u>95 CRI</u> 309 - 3000K-95 309 - 3000K-95 <u>Driver</u> 9 Driver LE/TE - TRIAC/ELV dimming, 5% dim 9 LE/TE - TRIAC/ELV dimming, 5% dim 0-10V - 0-10V dimming; 1% dim 0-10V - 0-10V dimming; 1% dim

* Note: Indirect Mounting Kit provided with all fixtures to mount fixture for uplighting.

3.5" Round Wall Mount, Direct or Indirect, Dim-To-Warm

PROJECT:

YPE:

Specifications

Application

Commercial, hospitality and retail ambient/accent wall mounted fixtures.

Construction

Extruded aluminum pendant housing Die-cast trim Extruded aluminum heat sink Fixture shipped with dust cover for use when fixture is used as indirect

Optical

RK350WR Beam Spreads:

Very Narrow Flood, 18°; Medium Flood, 24°; Flood, 35°; Wide Flood, 44° Linear Spread, 60° x 10° **RK350WRL Beam Spreads:** <u>Solite Lens</u> for maximum efficacy and a visually quieter aperture. 30°, 40° & 65° beam spread options. Visually best with SLV reflector finish.

LED

Color Temp Options: 3000K (Dims to 1800K) CRI: 95 typ. (± 3 across dimming range) R9 Values: 85 Binning: 3 MacAdam (SDCM) Life: 50,000+ hrs, > 70% of initial lumens at 50,000 hrs

Electrical

Wattage: 13W

Electronic constant current LED driver, 120V-277V input **This product complies with IEEE C62.41 for surge**

endurance up to 2.5KV. Amerlux[®] recommends using additional surge protection with this unit (supplied by others), surge and over voltage damage is not covered under warranty.

For emergency: Remote EM inverter or emergency circuit by others

Remote Driver Wiring: Driver is supplied installed in remote driver box, (one driver per box), with 5' of low voltage plenum rated cable. Amerlux recommends a maximum of 15' between the fixture and the remote driver box. Consult factory with job specific electrical spec if more than 15' is required.

Drivers

LE/TE - Leading Edge, TRIAC, forward phase/Trailing Edge, ELV, reverse phase 0-10V also available

A Delta Group Company

Finish

Powder coat paint Consult factory for custom finishes

Mounting

Wall mounted (direct orientation), see options on pg 4 Note: For Indirect orientation, use the INDIRECT MOUNTING

- KIT
- Flip the mounting bracket
- Mount the Dust cover provided in kit
- Mounting bracket & design symmetrically centered

Certifications

CSA tested to UL standards Indoor use only Damp location

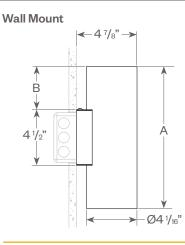
Warranty

5 year limited warranty

3.5" Round Wall Mount, Direct or Indirect, Dim-To-Warm

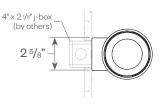


PROJECT:



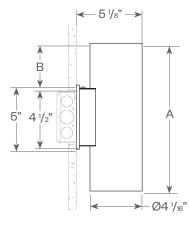
Wall Mount Fixtures are capable of being flipped to indirect. Dust cover provided with fixture for indirect orientation.

'PE:

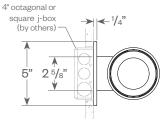


Fixture	Α	В
RK350W(R/RL)	11 1/2"	3 1/2"
RK350W(R/RL)-REMOTE	6 1/2"	1"

Wall Mount with Wall Plate

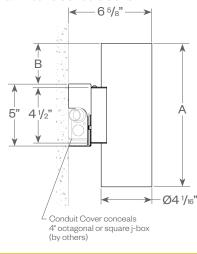


Wall Mount with Wall Plate Fixtures are capable of being flipped to indirect. Dust cover provided with fixture for indirect orientation.



Fixture	А	В
RK350W(R/RL)	11 1/2"	3 ¼"
RK350W(R/RL)-REMOTE	6 1/2"	3/4"

Wall Mount Conduit Cover



Wall Mount Conduit Cover Fixtures are capable of being flipped to indirect. Dust cover provided with fixture for indirect orientation.

Α

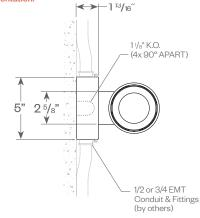
11 ¹/2"

6¹/2"

В

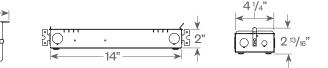
31/4"

3/4"



Remote Driver Box

15 11/16"



Fixture

RK350W(R/RL)

RK350W(R/RL)-REMOTE

Driver is supplied installed in remote driver box, (one driver per box), with 15' of low voltage plenum rated cable. Amerlux recommends a maximum of 15' between the fixture and the remote driver box. Consult factory with job specific electrical spec if more than 15' is required.

RK350 Round Wall Mount-U-DTW

LIT-2264 • 09/12/22 • Page 4 of 8

Ameriux reserves the right to change details that do not affect overall function and performance. Ameriux[®], LLC • 178 Bauer Drive, Oakland, NJ 07436 • P: 973-882-5010 F: 973-882-2605 • ameriux.com

Rook® 350

3.5" Round Wall Mount, Direct or Indirect, Dim-To-Warm

CIMERIUX A Delta Group Company

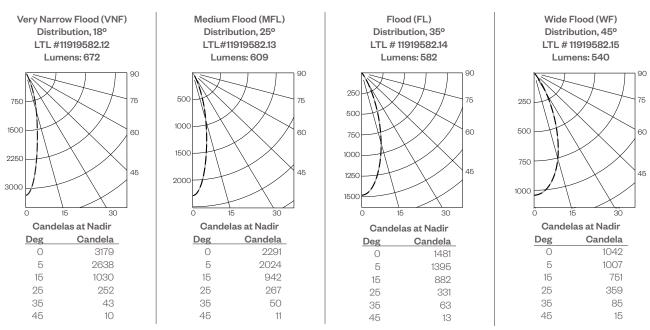
PROJECT:

YPE:

RK350WR

FIXTURE DATA: (Complete photometric data (.ies format) available upon request)

13W LED, 3000K-95



Application Data:

Distance from fixture

RK350WR Mounted at 7' (to bottom of fixture) on wall Footcandles on wall


0

1

1

	V	ery	Narr	ow F	lood						
				[
0.5	0	0	1	51	52	0	0	0	ll n	0.5	(
1.5	0	0	1	40	48	1	0	0	fixtu	1.5	(
2.5	0	0	2	17	20	2	0	0	3 II	2.5	(
3.5	0	0	2	8	9	2	0	0	fro	3.5	(
4.5	0	1	2	5	5	2	1	0	lloe	4.5	(
5.5	1	1	2	4	4	2	1	0	listar	5.5	(
6.5	1	1	2	4	4	2	1	1	Dis	6.5	(





Medium Flood

0 0 50 54 0 1 37 45 0 2 14 16

4 4 2

1 2

• ·											
l ≦	0.5	0	0	1	60	49	0	0	0		
fixtu	1.5	0	0	2	35	37	2	0	0		
from	2.5	0	0	2	12	13	2	0	0		
l p	3.5	0	1	2	5	6	2	0	0		
00	4.5	0	1	2	3	3	2	1	0		
Distance	5.5	1	1	2	3	3	2	1	0		
Dis	6.5	1	1	2	2	2	2	1	1		
										1 -	

Flood



Wide Flood

Ð					[
n	0.5	0	0	1	50	62	0	0	0
fixt	1.5	0	0	2	29	39	2	0	0
E	2.5	0	0	2	9	10	З	0	0
	3.5	0	1	2	4	4	2	1	0
90	4.5	0	1	2	З	З	2	1	0
	5.5	1	1	2	2	2	2	1	1
Dis	6.5	0	1	1	1	1	1	1	1
	Distance from fixture	stance from fixti 22 2 2 2 2 2 2 2 2 2 2 2 2 2 2 2 2 2 2	1.5 0 2.5 0 3.5 0 4.5 0 4.5 1	1.5 0 0 2.5 0 0 3.5 0 1 4.5 0 1 5.5 1 1	1.5 0 0 2 2.5 0 0 2 3.5 0 1 2 4.5 0 1 2 5.5 1 1 2	15 0 0 2 29 2.5 0 0 2 9 3.5 0 1 2 4 4.5 0 1 2 3 5.5 1 1 2 2	15 0 0 2 29 39 2.5 0 0 2 9 10 3.5 0 1 2 4 4 90 4.5 0 1 2 3 3 5.5 1 1 2 2 2	15 0 0 2 29 39 2 25 0 0 2 9 10 3 35 0 1 2 4 4 2 4.5 0 1 2 3 3 2 5.5 1 1 2 2 2 2	15 0 0 2 29 39 2 0 25 0 0 2 9 10 3 0 35 0 1 2 4 4 2 1 4.5 0 1 2 3 3 2 1 55 1 1 2 2 2 2 1



Rook® 350

3.5" Round Wall Mount, Direct or Indirect, Dim-To-Warm

A Delta Group Company

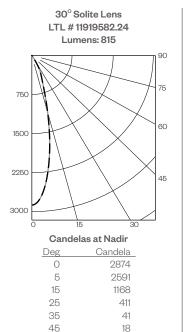
PROJECT:

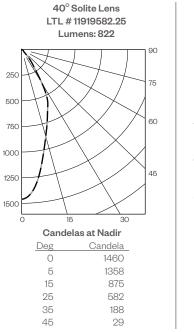
TYPE:

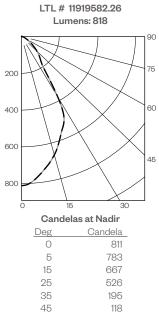
RK350WRL

FIXTURE DATA: (Complete photometric data (.ies format) available upon request)

13W LED, 3000K-95







65° Solite Lens

Application Data:

RK350WRL Mounted at 7' (to bottom of fixture) on wall Footcandles on wall

10901

_					Г	_						
le												
X II	0.5	0	0	1	69	71	1	0	0			
nfi	1.5	0	0	2	47	56	2	0	0			
fror	2.5	0	0	З	18	21	З	0	0			
cef	3.5	0	1	З	9	9	З	1	0			
and	4.5	0	1	2	5	6	3	1	0			
Distan	5.5	1	1	З	4	4	З	1	1			
Δ	6.5	1	1	3	4	4	3	1	1			

30SOL



				40	30L				
ure	0.5	0	0	1	84	95	1	0	0
fixti	1.5	0	0	4	41	52	4	0	0
from	2.5	0	1	З	12	13	4	1	0
	3.5	0	1	З	5	5	З	1	0
0e	4.5	1	1	2	З	З	2	1	1
Distance	5.5	1	1	2	З	З	2	1	1
Dis	6.5	1	1	2	2	2	2	1	1



65SOL

	e								
	≒ 051	0	0	З	108	95	2	0	0
	1.5	0	1	4	31	33	4	1	0
	E 2.5	0	1	З	9	9	З	1	0
4	3.5	1	1	2	4	4	2	1	1
	9 4.5	1	1	2	2	2	2	1	1
	<u>5.5</u>	1	1	2	2	2	2	1	1
ï	6.5	1	1	1	2	2	1	1	1



LIT-2264 • 09/12/22 • Page 6 of 8 Ameriux reserves the right to change details that do not affect overall function and performance. Ameriux®, LLC • 178 Bauer Drive, Oakland, NJ 07436 • P. 973-882-5010 F: 973-882-2605 • ameriux.com

3.5" Round Wall Mount, Direct or Indirect, Dim-To-Warm



PROJECT:

TYPE:

DIMMING COMPATIBILITY:

Amerlux[®] Rook fixtures are compatible with all major dimming protocols prevalent in the United States. Please see below for general compatibilities and wiring diagrams. Amerlux recommends testing your unique dimming configuration as the exact full configuration (Dimmer, Fixture Quantity, Voltage, etc) may affect dimming performance.

--- NOTE: INFORMATION BELOW IS FOR WIRED DIMMERS ONLY. FOR WIRELESS DIMMERS, CONSULT FACTORY ---

TRIAC (Forward Phase) DIMMING (Standard)

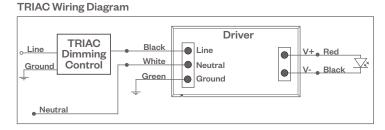
Utilizes standard TRIAC dimmers that are in wide use in installations across the US. Best for retrofit applications where TRIAC dimmers are installed.

Notes:

- 120VAC or 277VAC*
- Dims down to 5% light output (most cases)
- Consult Dimming manufacturer for installation
 instructions DO NOT SHARE NEUTRALS!
- Must meet dimmer Minimum Load Requirements per dimming manufacturer

Compatible Dimmers⁺:

Wall Box (TRIAC 120VAC)	Central System
Lutron "Diva"	Lutron "GP" Panel
Lutron "Nova-T"	Lutron Grafik Eye QS
Lutron "Maestro"	
Lutron "Vareo"	
Lutron "Skylark"	



ELV - Electronic Low Voltage (Reverse Phase) DIMMING (Standard)

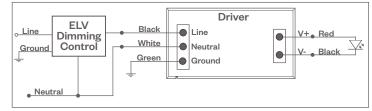
Utilizes specialized "ELV" dimmers.

Notes:

- 120VAC or 277VAC*
- Dims down to 5% light output (most cases)
- Consult Dimming manufacturer for installation
- instructions DO NOT SHARE NEUTRALS!

 Must meet dimmer Minimum Load Requirements

ELV Wiring Diagram



Compatible Dimmers*:

oompatible birniner	J .	
Wall Box (ELV 120VAC	C) Wall Box (ELV 277VAC)	Central System
Lutron "Diva"	Leviton Revoir II AWSMT-E	Lutron "GP" Panel with PHPM-PA 120/277VAC
Lutron "Nova-T"		Lutron Grafik Eye QS with PHPM-PA 120/277VAC
Lutron "Maestro"		
Lutron "Vareo"		
Lutron "Skylark"		
Leviton "Surslide"		
Leviton "Vizio"		

Notes:

* The absence of a dimmer from the lists above does not imply incompatibility. Please consult factory for compatibility inquiries.

^{*} Driver is 277VAC dimmable with appropriate dimmer (by others). All provided wiring diagrams show 120VAC wiring colors and method. Please refer to 277VAC dimmer manufacturer installation instructions for 277VAC wiring diagrams.

3.5" Round Wall Mount, Direct or Indirect, Dim-To-Warm



PROJECT:

TYPE:

Central System

DIMMING COMPATIBILITY:

Amerlux[®] Rook fixtures are compatible with all major dimming protocols prevalent in the United States. Please see below for general compatibilities and wiring diagrams. Amerlux recommends testing your unique dimming configuration as the exact full configuration (Dimmer, Fixture Quantity, Voltage, etc) may affect dimming performance.

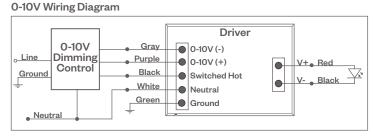
--- NOTE: INFORMATION BELOW IS FOR WIRED DIMMERS ONLY. FOR WIRELESS DIMMERS, CONSULT FACTORY ---

0-10V - DIMMING (-0-10V Option)

Integrates into a variety of building management and daylighting controls

Notes:

- 120V or 277V*
- Dims down to 1% light output
- Requires interface to turn off power to driver
- Consult Dimming manufacturer for installation
 instructions DO NOT SHARE NEUTRALS!



Compatible Dimmers⁺:

Wall Box

Lutron "Diva" - DVTV with PP-120H Interface Leviton Renoir II 0-10V Lutron Grafik Eye with GRX-TVI Interface

Notes:

^{*} Driver is 277VAC dimmable with appropriate dimmer (by others). All provided wiring diagrams show 120VAC wiring colors and method. Please refer to 277VAC dimmer manufacturer installation instructions for 277VAC wiring diagrams.

^{*} The absence of a dimmer from the lists above does not imply incompatibility. Please consult factory for compatibility inquiries.