Hornet[®] HP Select Round Lensed Downlight



HSE-R-LD.T (trimmed)

PROJECT:



HSE-R-LD.TL (trimless)



HSE-R-LD.MWK (millwork)



year limited warranty

Features

The Hornet HP Select round downlight series provides powerful yet comfortable ambient lighting for retail and commercial spaces without compromising on budget or design. It delivers over 2,200 lumens in a 75-degree distribution and features Solite lensing for visually pleasing aesthetics. The Hornet HP Select offers trimmed, trimless, or millwork trim options and can easily integrate into current Hornet downlight platforms, making it perfect for both retrofit and new construction projects.

Product Overview

Type:	Recessed Round Lensed Downlight
Wattage:	9, 12, 16, 23
Color Temp:	2700K, 3000K, 3500K, 4000K
CRI:	83 typ. or 90+ typ.
Dimming:	TRIAC & ELV (120/277VAC) - 5% Dim
	Lutron LDE1 Hi-lume® 1% Soft-On/Fade-to-Black (120/277VAC)
	0-10V (120/277VAC) - 1% Dim
	DALI (120/277VAC) - 1% Dim

TYPE:

Performance Chart

Watts	Delivered Lumens	LPW	CBCP	Color Temp
9	855	95	665	3000K-83
12	1140	95	887	3000K-83
16	1513	94.6	1177	3000K-83
23	2192	100.2	1706	3000K-83

Data is based on 3000K-83 IES files available on website All wattage and LPW includes 2W thermal protector

Electrical Data

	9W		12W		16\	V	23W		
	System Watts	Amps	System Watts	Amps	System Watts	Amps	System Watts	Amps	
120V	9.8	0.08	11.9	0.10	15.2	0.13	22.8	0.19	
277V	9.8	0.04	11.9	0.04	15.2	0.06	22.8	0.08	

Electronic constant current LED driver

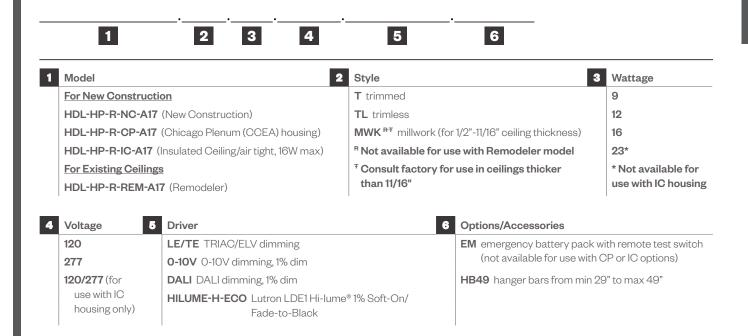
Includes thermal protector, 2W power consumption



Round Lensed Downlight



PROJECT:



Trim Ordering Information

HSE-R-LD	. 75SOL .			
1 2 3	8 4	5	5	
Model	2 Style	3	Finish	
HSE-R-LD lensed downlight	T trimmed		Trimmed	Trimless/Millwork
	TL trimless		MBW matte black, white flange	MB matte black
	MWK millwork		MWW matte white, white flange	MW matte white
			SLVW matte silver, white flange	SLV matte silver
			MBB matte black, black flange	
			SLVS matte silver, silver flange	
Beam Spread	5 Color Temp-CRI			
75SOL 75° beam with solite lens	83 CRI	90+ C	RI	
	27 2700K-83	279 2		
	27 2700K-83	309 3		

Round Lensed Downlight

PROJECT:

TYPE:

A Delta Group Company

Specifications

Application

Retail and commercial ambient lighting

Construction

20 ga. galvanized steel frame 18 ga. galvanized steel splice housing and hanger brackets (not for Remodeler version) Cast aluminum plaster frame with perforated face (for trimless version only) Die-cast optical housing and trim Die-cast heat sink

Optical

Beam Spread-Lens: 75SOL - 75° beam with solite lens Visually best with SLV reflector finish.

LED

Color Temp Options: 2700K, 3000K, 3500K, 4000K CRI: 83 typ. or 90+ typ. R9 Values: 11 (83 CRI), 55 (92 CRI) Binning: 3 MacAdam (SDCM) Life: 50,000+ hrs, > 70% of initial lumens at 50,000 hrs

Electrical

Wattage: 9, 12, 16, 23 Electronic constant current LED driver, 120/277VAC input This product complies with IEEE C62.41 for surge endurance up to 2.5KV. Amerlux® recommends using additional surge protection with this unit (supplied by others), surge and over voltage damage is not covered under warranty. Note: Drivers are universal but thermal protector is voltage specific

Drivers

LE/TE - Leading Edge, TRIAC, forward phase/Trailing Edge, ELV, reverse phase 0-10V, Lutron and DALI systems available See pages 10-12 for more dimming information

Finish

Powder coat paint/wet paint Consult factory for custom finishes

Mounting

26" Hanger bars included (except for Remodeler versions) Optional **HB49** - hanger bars from min 29" to max 49" available

Trimmed Fixture:

For use in grid or sheetrock ceilings, 5/8" - 2" max standard **Trimless Fixture:**

For use in sheetrock ceilings, max ceiling thickness 5/8" (consult factory for thicker ceilings)

Millwork Fixture:

Millwork extension collars are based on ceiling material specifications and thickness. Provides flush trim appearance level with ceiling material. Ceiling thickness 1/2"-11/16". Consult factory for use in ceilings thicker than 11/16". **Not available for use with Remodeler model**

Certifications

CSA damp as tested to UL 1598 standards CP - Chicago Plenum (CCEA) option IC/AT rated (16W max) Damp location

Warranty

5 year limited warranty

Emergency Battery Pack (EM)

Powers fixture at 5.1 watts (approx. 400 Lm) for 90 minutes (not for use with OP or IC/AT versions)

Round Lensed Downlight

PROJECT:

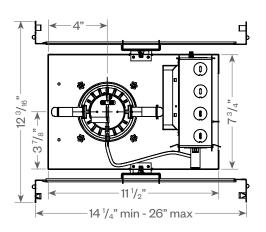


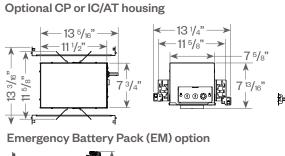
13 3/8'

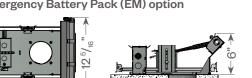
13 1/4"

TYPE:

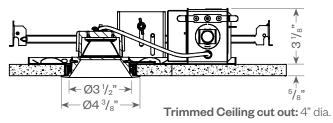
Product Details

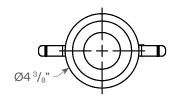




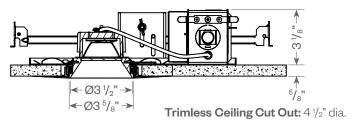


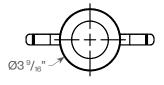
Trimmed



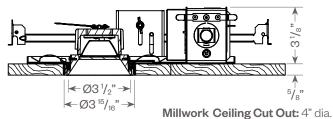


Trimless





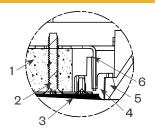
Millwork



Plaster Frame Installation Detail (for trimless fixture only)

1. Ceiling 5⁄8"

- 2.6-32 Type F Thread Cutting Screw
- 3. Plaster Skim Coat (by others)
- 4. Cast Aluminum Plaster Frame
- 5. Reflector Trim
- 6. Aperture plate

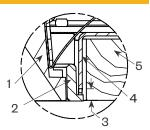


Millwork Detail

- 1. Reflector Trim
- 2. Millwork Ring
- 3. 1/16" required for trim to

Ø3¹⁵/₁₆

- be flush with ceiling
- 4. Aperture Plate
- 5. Wood Ceiling



 \square

LIT-2383 • 02/26/24 • Page 4 of 8

Amerlux reserves the right to change details that do not affect overall function and performance. Amerlux[®], LLC • 178 Bauer Drive, Oakland, NJ 07436 • P: 973-882-5010 F: 973-882-2605 • amerlux.com

Round Lensed Downlight

A Delta Group Company

PROJECT:

TYPE:

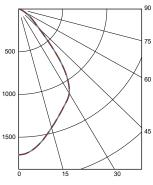
Fixture Data (complete photometric data (.ies format available upon request)

MULTIPLYING FACTORS: (Multiplying Factor is based on 3000K-83 120V IES file on website)

Wattag	e: 9W	12W	16W	23W								
Factor	: 0.39	0.52	0.69	1.0								
CCT:	2700K-8	33 3	000K-83	3 35	DOK-83	4000	DK-83					
Factor:	0.96		1.0		1.02	1.0)4					
CCT:	2200K-9	90+	2700K-	90+	3000к	-90+	3500k	<-90+	4000K-90+	CRIS	P	3CLA
Factor:	0.66		0.83	3	0.8	6	0.9	90	0.93	0.65	5	0.70

23W LED, 3000K-83

75° Solite Lens LTL # 14845017.02 Lumens: 2192 lm; 100.2 lm/W



Candelas at Nadir				
Deg	Candela			
0	1706			
5	1664			
15	1437			
25	1234			
35	933			
45	335			

Application Data

Solite Lens O° Aiming Angle Horizontal Footcandles	Notes and Definitions: Beam spread is to 50% center beam candlepower (CBCP). D =Distance to floor or wall.
_	D=Distance to floor or wall.
<u>L W</u> 54 54	FC =Footcandles on floor or wall at center beam aiming location.
	L=Effective Visual Beam length in feet (50% of maximum footcandle level
7.9 7.9	W=Effective Visual Beam width in feet (50% of maximum footcandle level
10.6 10.6	CB =Distance across or down to center beam location.
13.6 13.6	CD-Distance across or down to center beam location.

Round Lensed Downlight

PROJECT:

A Delta Group Company

TYPE:

Dimming Compatibility

Amerlux[®] Hornet fixtures are compatible with all major dimming protocols prevalent in the United States. Please see below for general compatibilities and wiring diagrams. Amerlux recommends testing your unique dimming configuration as the exact full configuration (Dimmer, Fixture Quantity, Voltage, etc) may affect dimming performance.

--- NOTE: INFORMATION BELOW IS FOR WIRED DIMMERS ONLY. FOR WIRELESS DIMMERS, CONSULT FACTORY ---

TRIAC (Forward Phase) DIMMING (Standard)

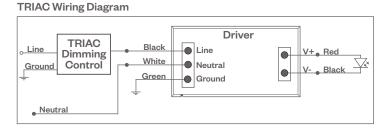
Utilizes standard TRIAC dimmers that are in wide use in installations across the US. Best for retrofit applications where TRIAC dimmers are installed.

Notes:

- 120VAC or 277VAC*
- Dims down to 5% light output (most cases)
- Consult Dimming manufacturer for installation
 instructions DO NOT SHARE NEUTRALS!
- Must meet dimmer Minimum Load Requirements per dimming manufacturer

Compatible Dimmers⁺:

Wall Box (TRIAC 120VAC)	Central System
Lutron "Diva"	Lutron "GP" Panel
Lutron "Nova-T"	Lutron Grafik Eye QS
Lutron "Maestro"	
Lutron "Skylark"	



ELV - Electronic Low Voltage (Reverse Phase) DIMMING (Standard)

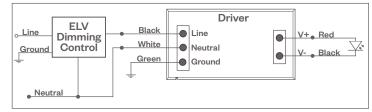
Utilizes specialized "ELV" dimmers.

Notes:

- 120VAC or 277VAC*
- Dims down to 5% light output (most cases)
- Consult Dimming manufacturer for installation
- instructions DO NOT SHARE NEUTRALS!

 Must meet dimmer Minimum Load Requirements

ELV Wiring Diagram



Compatible Dimmers*:

e empaciore Birminero		
Wall Box (ELV 120VAC	C) Wall Box (ELV 277VAC)	Central System
Lutron "Diva"	Leviton Revoir II AWSMT-E	Lutron "GP" Panel with PHPM-PA 120/277VAC
Lutron "Nova-T"		Lutron Grafik Eye QS with PHPM-PA 120/277VAC
Lutron "Maestro"		
Lutron "Skylark"		
Leviton "Surslide"		
Leviton "Vizio"		

Notes:

* The absence of a dimmer from the lists above does not imply incompatibility. Please consult factory for compatibility inquiries.

^{*} Driver is 277VAC dimmable with appropriate dimmer (by others). All provided wiring diagrams show 120VAC wiring colors and method. Please refer to 277VAC dimmer manufacturer installation instructions for 277VAC wiring diagrams.

Round Lensed Downlight

PROJECT:

TYPE

Dimming Compatibility

Amerlux[®] Hornet fixtures are compatible with all major dimming protocols prevalent in the United States. Please see below for general compatibilities and wiring diagrams. Amerlux recommends testing your unique dimming configuration as the exact full configuration (Dimmer, Fixture Quantity, Voltage, etc) may affect dimming performance.

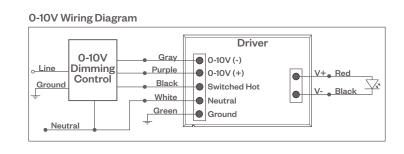
--- NOTE: INFORMATION BELOW IS FOR WIRED DIMMERS ONLY. FOR WIRELESS DIMMERS, CONSULT FACTORY ---

0-10V DIMMING

Integrates into a variety of building management and daylighting controls

Notes:

- 120VAC or 277VAC*
- Dims down to 1% light output
- · Requires interface to turn off power to driver
- Consult Dimming manufacturer for installation instructions DO NOT SHARE NEUTRALS!



Compatible Dimmers⁺:

Wall Box

Lutron "Diva" - DVSTV Leviton Renoir II 0-10V

Central System

Lutron Grafik Eye with GRX-TVI Interface

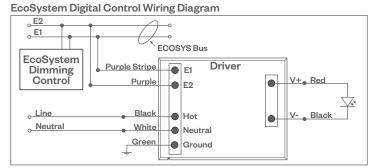
LUTRON LDE1 DIMMING

Integrates into Lutron EcoSystem building management

Notes:

- 120VAC or 277VAC*
- Dims down to 1% Soft-On/Fade-to-Black
- EcoSystem Control
- Consult Dimming manufacturer for installation
 instructions DO NOT SHARE NEUTRALS!

Lutron LDE1 (HILUME-H-ECO)



Compatible Dimmers⁺:

Lutron ECO System	Central System
Pow Pak Dimming Modules	Lutron EcoSystem compatible controls
Energi Savr Node	
Grafik Eye QS/Homeworks	
QS Control Unit	
Quantum Hub	
Homeworks QS/Mv Room	

DALI DIMMING

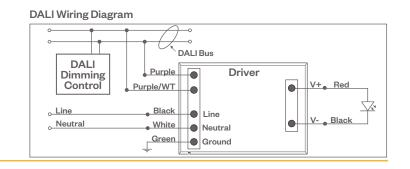
Digital control protocol allows individual fixture control

Notes:

- 120VAC 277VAC*
- Dims down to 1% light output in most cases

Compatible Dimmers⁺:

Wall Box (3-Wire Fluorescent)	Central System
Leviton CD250 Controller	Dynalite
	Fifth Light



Notes:

- * Driver is 277VAC dimmable with appropriate dimmer (by others). All provided wiring diagrams show 120VAC wiring colors and method. Please refer to 277VAC dimmer manufacturer installation instructions for 277VAC wiring diagrams.
- * The absence of a dimmer from the lists above does not imply incompatibility. Please consult factory for compatibility inquiries.

A Delta Group Company

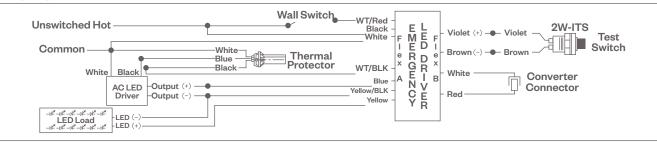
Round Lensed Downlight

PROJECT:

TYPE:

Emergency Battery Pack

Wiring Diagram



amerlux

A Delta Group Company