#### INSTRUCTION SHEET



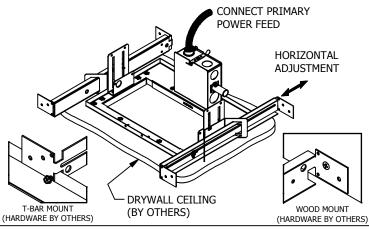
#### RECESSED MULTIPLE, TRIMLESS, CYLINDRIX, **CONTOUR, HORNET**

689-0476

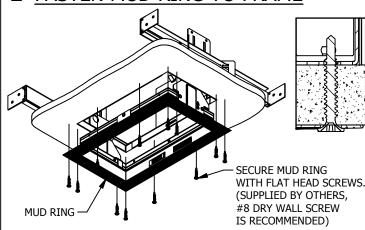
PAGE 1 OF 1

WARNING - RISK OF FIRE AND ELECTRICAL SHOCK. FIXTURE MUST BE INSTALLED BY A QUALIFIED ELECTRICIAN ONLY. FIXTURE IS INTENDED FOR INSTALLATION IN ACCORDANCE WITH THE NATIONAL ELECTRICAL CODE, LOCAL AND FEDERAL SPECIFICATIONS. DISCONNECT POWER AT ELECTRICAL PANEL BEFORE SERVICING. RETAIN THESE INSTRUCTIONS FOR MAINTENANCE REFERENCE.

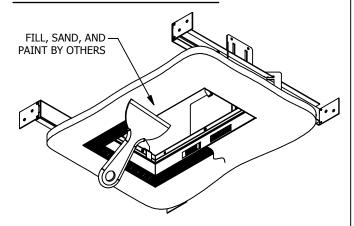
#### 1 INSTALL FRAME AND WIRE J-BOX



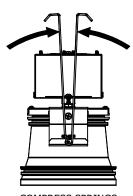
## **2** FASTEN MUD RING TO FRAME

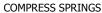


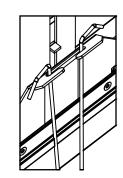
### PLASTER IN MUD RING



## **INSTALL TORSION SPRINGS**

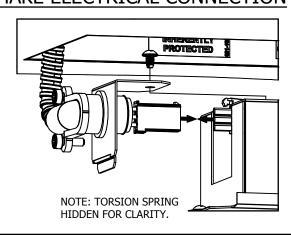


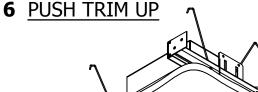


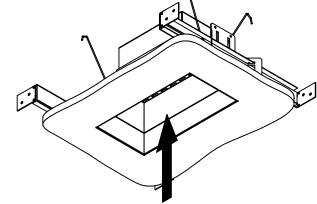


INSERT INTO MUD RING SLOTS

# **5** MAKE ELECTRICAL CONNECTION







Amerlux, 23 Daniel Road East, Fairfield, N.J. 07004, T: 973-882-5010, F: 973-882-2604 www.amerlux.com