### 4" EXT POLES

**APRT4** 

**APRS4** 

APFS4

# PHILADELPH A 14

**AP9202** 

**AP9203** 

**AP9204** 

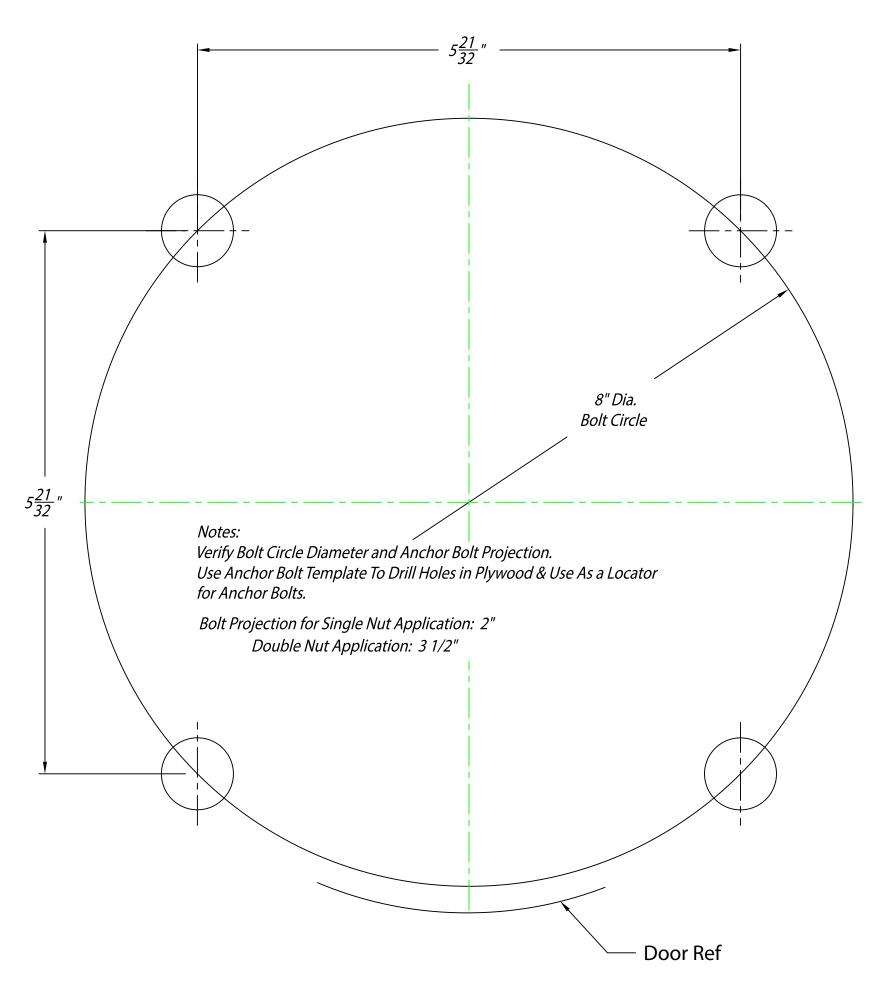
**AP9205** 

## **AUSTIN**

**AP2602** 

**AP2603** 

**AP2604** 



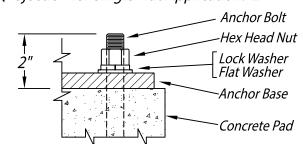
### PLEASE VERIFY MEASUREMENTS AFTER PRINTING.

This page is designed to be Printed at 100%.

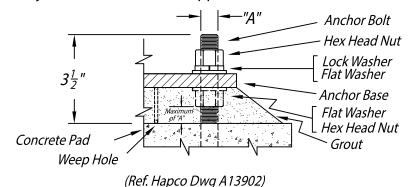
Do not "Fit to Page" or reduce the size.

The measurements shown should be physically checked after printing before using as a mounting template

#### Bob Projection for Single Nut Application: 2"



### Bolt Projection for Double Nut Application: 3 1/2"



Note:

Maximum Dimension Between Bottom of Leveling Nut and Top of Concrete Pad Is One Anchor Bolt Dia.

973.882.5010 • Fax: 973.882.2605 • www.amerlux.com

<sub>..</sub> amerlu