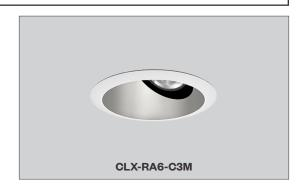




PROJECT: TYPE:

Features

The Classix Adjustable downlight shines new light on your bigger jobs. With a unique Amerlux® blend of architectural form and function, Classix performs perfectly in large retail and commercial spaces. Designed for higher ceilings, this downlight features high output, various beam options.



Product Overview

Type: Recessed Round Adjustable

Wattage: 23W

 Color Temp:
 2200K, 2700K, 3000K, 3500K, 4000K

 CRI:
 83 typ. (2700K, 3000K, 3500K, 4000K)

90+ typ. (2200K, 2700K, 3000K, 3500K, 4000K) CrispWhite & 3K Class A LEDs available

Dimming: TRIAC & ELV, 5% Dim, 120/277VAC

Lutron LDE1 Hi-lume® 1% Soft-On/Fade-to-Black, 120/277VAC

0-10V, 1% Dim, 120/277VAC DALI, 1% Dim, 120/277VAC

Certifications





Fixture Summary

Fixture Type

Round	New Construction	Trim
Yes	Yes	Yes

Electrical Data

	23W				
Voltage	System Watts	Amps			
120V	23	0.19			
277V	23	0.08			

Electronic constant current LED driver.





PROJECT: TYPE:

Ordering Information - Housing/Frame

CLX-RA6-C3M-NC-A17	23		·			
1	2	3	4	5	6	7

1	Model	2	Wattage	3	Voltage	4	Beam Spread
	For New Construction		23		120		SP spot, 14°
	CLX-RA6-C3M-NC-A17 (New Construction)				277		VNF very narrow flood, 18°
							NF narrow flood, 23°
							FL flood, 34°
							WF wide flood 44°

5	Color Temp			6	Driver (for non-dimming, select LE/TE option)	7	Options/Accessories
	<u>83 CRI</u>	90+ CRI			LE/TE TRIAC/ELV dimming, 5% dim		HB49 hanger bars from min
	27 2700K-83	229 2200K-90+	CRISP CrispWhite		HILUME-H-ECO Lutron LDE1 Hi-lume® 1%		29" to max 49"
	30 3000K-83	279 2700K-90+	3CLA 3K Class A		dim Soft-On/Fade-to-Black		Note: 26" hanger bars are included
	35 3500K-83	309 3000K-90+			0-10V 0-10V dimming; 1% dim		as standard. Choose HB49 option above for
	40 4000K-83	359 3500K-90+			DALI EldoLED; 1% dim		larger mounting spaces only.
		409 4000K-90+					

Ordering Information - Trim

CLX-RA6-C3M-A17

1 2

1 Model
CLX-RA6-C3M-A17
SDW semi-diffuse, white flange
SDC semi-diffuse, clear flange
(flange finish matches cone finish)





PROJECT: TYPE:

Specifications

Application

Retail, commercial and hospitality accent and display lighting

Construction

20 ga. steel painted matte black Formed aperture plate with 5/8" lip Integral adjustable locking mounting bars Thermally protected Die-cast lamp housing and heat sink

Reflector Construction

Spun aluminum self-flanged reflector with angle cut Semi-diffuse aperture finish in both white and clear flange Steel mounting ring with torsion spring

Optical

0-35° tilt, 360°+ rotation

Beam Spreads: Spot, 14°; Very Narrow Flood, 18°; Narrow Flood, 23°;

Flood, 34°; Wide Flood, 44°

Field interchangeable spun aluminum reflectors

LED

Color Temp Options: 2200K, 2700K, 3000K, 3500K, 4000K, CRISP, Class A

CRI: 83 typ. (2700K, 3000K, 3500K, 4000K) 90+ typ. (2200K, 2700K, 3000K, 3500K, 4000K)

CrispWhite* and Class A** LEDs available

R9 Values: 11 (83 CRI), 55 (92 CRI) Binning: 3 MacAdam (SDCM)

Life: 50,000+ hrs, > 70% of initial lumens at 50,000 hrs

- * CrispWhite: CrispWhite Technology delivers the warmth of colors expected from a high 90 CRI solution but also creates the natural crisp white color that is pleasing to the eye. It creates the most impactful lighting ever available, by revealing the richest whites and vibrant colors that pop.
- ** Class A LED: Class A LED's have a CRI > 80 and a GAI > 80. CRI defines color "Naturalness" and GAI defines color "Saturation." Both being high delivers rich colors and pure whites.

Electrical

Wattage: 23W

Electronic constant current LED driver, 120/277VAC input

This product complies with IEEE C62.41 for surge endurance up to 2.5KV. Amerlux® recommends using additional surge protection with this unit (supplied by others), surge and over voltage damage is not covered under warranty.

Drivers

LE/TE - Leading Edge (*Triac, Forward Phase*) or Trailing Edge (*ELV, Reverse Phase*)

0-10V and DALI systems also available See pages 5-6 for more dimming information

Finish (Trim)

Wet paint

Mounting

For use in T-Grid or GB ceilings; max ceiling thickness 1"
26" Hanger bars included
Optional **HB49** - hanger bars from min 29" to max 49" available
Consult Factory for thicker ceilings

Certifications

CSA damp as tested to UL 1598 standards Damp location

Warranty

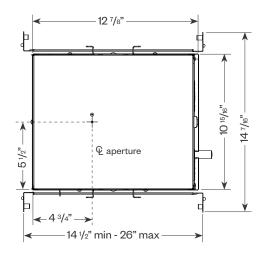
5 year limited warranty



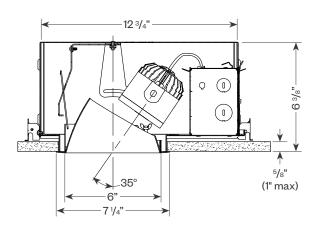


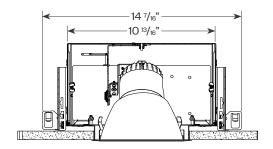
PROJECT: TYPE:

Product Details



Ceiling Cut Out: 6 7/8" dia.









PROJECT: TYPE:

Dimming Compatibility

Amerlux* Classix* fixtures are compatible with all major dimming protocols prevalent in the United States. Please see below for general compatibilities and wiring diagrams. Amerlux recommends testing your unique dimming configuration as the exact full configuration (Dimmer, Fixture Quantity, Voltage, etc.) may affect dimming performance.

--- NOTE: INFORMATION BELOW IS FOR WIRED DIMMERS ONLY. FOR WIRELESS DIMMERS, CONSULT FACTORY ---

TRIAC (Forward Phase) Dimming

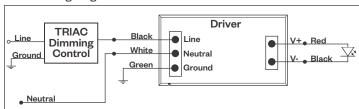
Utilizes standard TRIAC dimmers that are in wide use in installations across the US. Best for retrofit applications where TRIAC dimmers are installed.

Notes

- 120VAC or 277VAC*
- Dims down to 5% light output (most cases)
- Consult Dimming manufacturer for installation instructions - DO NOT SHARE NEUTRALS!
- Must meet dimmer Minimum Load Requirements per dimming manufacturer

Compatible Dimmers†:	
Wall Box (TRIAC 120VAC)	Central System
Lutron "Diva"	Lutron "GP" Panel
Lutron "Nova-T"	Lutron Grafik Eye QS
Lutron "Maestro"	
Lutron "Skylark"	

TRIAC Wiring Diagram



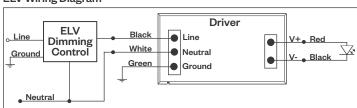
ELV - Electronic Low Voltage (Reverse Phase) Dimming

Utilizes specialized "ELV" dimmers.

Notes:

- 120VAC or 277VAC*
- Dims down to 5% light output (most cases)
- Consult Dimming manufacturer for installation instructions **DO NOT SHARE NEUTRALS!**
- Must meet dimmer Minimum Load Requirements per dimming manufacturer

ELV Wiring Diagram



Compatible Dimmers [†] :		
Wall Box (ELV 120VAC)	Wall Box (ELV 277VAC)	Central System
Lutron "Diva"	Leviton Revoir II AWSMT-E	Lutron "GP" Panel with PHPM-PA 120/277VAC
Lutron "Nova-T"		Lutron Grafik Eye QS with PHPM-PA 120/277VAC
Lutron "Maestro"		
Lutron "Skylark"		
Leviton "Surslide"		
Leviton "Vizio"		

Notes:

- * Driver is 277VAC dimmable with appropriate dimmer (by others). All provided wiring diagrams show 120VAC wiring colors and method. Please refer to 277VAC dimmer installation instructions for 277VAC wiring diagrams.
- † The absence of a dimmer from the lists above does not imply incompatibility. Please consult factory for compatibility inquiries.





PROJECT: TYPE:

Dimming Compatibility (continued)

Amerlux® Classix® fixtures are compatible with all major dimming protocols prevalent in the United States. Please see below for general compatibilities and wiring diagrams. Amerlux recommends testing your unique dimming configuration as the exact full configuration (Dimmer, Fixture Quantity, Voltage, etc.) may affect dimming performance.

--- NOTE: INFORMATION BELOW IS FOR WIRED DIMMERS ONLY. FOR WIRELESS DIMMERS, CONSULT FACTORY ---

0-10V Dimming

Integrates into a variety of building management and daylighting controls

Notes:

- 120VAC or 277VAC*
- Dims down to 1% light output
- · Requires interface to turn off power to driver
- Consult Dimming manufacturer for installation instructions DO NOT SHARE NEUTRALS!

0-10V Wiring Diagra	ım		
Ground O-10V Dimming Control	Gray Purple Black White Green	Driver 0-10V (-) 0-10V (+) Switched Hot Neutral Ground	V+ Red V- Black

Compatible Dimmers†:		
Wall Box		Central System
Lutron "Diva" - DVSTV	Leviton Renoir II 0-10V	Lutron Grafik Eye with GRX-TVI Interface

Lutron LDE1 Dimming

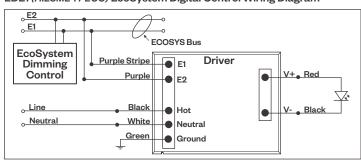
Integrates into Lutron EcoSystem building management

Notes:

- 120VAC or 277VAC*
- · Dims down to 1% Soft-On/Fade-to-Black
- EcoSystem Control
- Consult Dimming manufacturer for installation instructions - DO NOT SHARE NEUTRALS!

Compatible Dimmers†:				
Lutron ECO System	Central System			
Pow Pak Dimming Modules	Lutron EcoSystem compatible controls			
Energi Savr Node				
Grafik Eye QS/Homeworks				
QS Control Unit				
Quantum Hub				
Homeworks QS/My Room				

LDE1 (HILUME-H-ECO) EcoSystem Digital Control Wiring Diagram



DALI Dimming

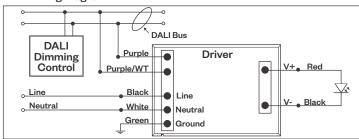
Digital control protocol allows individual fixture control

Notes:

- 120VAC 277VAC*
- Dims down to 1% light output in most cases

Compatible Dimmers [†] :					
Wall Box (3-Wire Fluorescent)	Central System				
Leviton CD250 Controller	Dynalite				
	Fifth Light				

DALI Wiring Diagram



Notes:

- * Driver is 277VAC dimmable with appropriate dimmer (by others). All provided wiring diagrams show 120VAC wiring colors and method. Please refer to 277VAC dimmer installation instructions for 277VAC wiring diagrams.
- † The absence of a dimmer from the lists above does not imply incompatibility. Please consult factory for compatibility inquiries.